





#### **DEAR PARENTS**

We know summer holidays are the time of the year when you get an Opportunity to spend time with your child. We have attempted to design meaningful creative activities to occupy the kids in their free time to keep the little ones Indoor in the sweltering heat and to utilize their time in creative activities. We wish you have an enjoyable summer vacation with your kids. Here are few tips which will engage your kids in holidays:

1.SUGGESTED BOOKS Books are a man's best friend. Buy different picture Books and colouring books. Let the child do picture reading and colour the sheets in colouring book

- 2. KNOW YOUR HOME: Play different games with your kids to encourage them to express freely and make them more responsible. Collect things that belong to different rooms in the house and ask your child to name the object sand the room which they Belong to. Help them to place the things back at the right place.
- 3. NATURE WALK: Take your child for regular morning walk to breathe in fresh air.. Make him aware of the benefits of morning walk And tell him / her about different types of plants, flowers and birds so as to generate love for nature.
- 4. SUGGESTED TV CHANNELS& MOVIES: DISNEY JUNIOR DISCOVERY KIDS, THE JUNGLE BOOK, GOOD DINOSAUR
- 5. ENGLISH TALK TIME

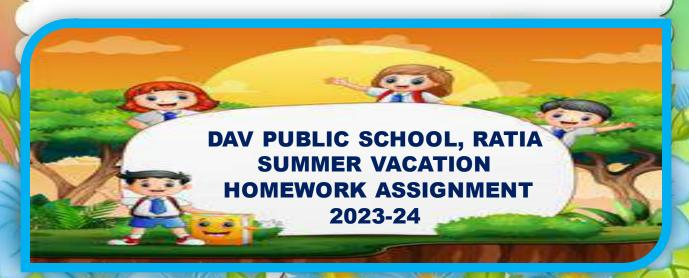
How are you? I am fine, Thank you. I am thirsty, Please give me water. I am hungry, Please give me food / fruit. I have finished my work / food.

Please open / close my bottle / Tiffin / bag. Please switch on / off the light / fan.





TAKE A PRINT OUT OF THE ASSIGNMENTS AND SEE TO IT THAT 6. YOUR CHILD COMPLETES THEM UNDER YOUR SUPERVISION...





## JR. L.K.G.



**ENGLISH:** (Oral) 1. Learn Rhymes: Johnny-Johnny, Twinkle-Twinkle

2. Recognition: L, H, A, E, F

3. Book Reading: Page No. 5 to 12

Written: 4. Practice of letter L, H, A, E & F On dots **MATHS**: (Oral) 1. Recite Counting 1 to 10

2. Recognition of Number 7,4,1 & 2

3. Book Reading -Page no. 36 to 40

<u>HINDI:</u> 1. स्वर पहचान: ्अ, ्आ, इ, ई

2. प्स्तक पठ्नः पेज नंबर 52 से 57

3. कॅविता: मछली,लोरी, पानी बरसा,गोल-गप्पा

#### **Conversation:**

1. What is your name? Ans. -----

2. What is your Mother's Name? Ans. ------

3. What is your Father's Name? Ans. -----

4. How are you? Ans. Fine Thank you.

5. In which class do you study? Ans. JUNIOR L.K.G.

6. In which school do you study? Ans. D.A.V. Public School, Ratia

7. Who is your class teacher? Ans. Mrs. -----

8. What is the Colour of milk? Ans. White.

Recognition of Fruits Apple, Banana, Grapes, Mango & Parts of Body

NOTE: Worksheets of every Subject is given below, kindly take the printout of these, if you are unable to take the printout then mention the worksheet no. or Answer No. in the notebook.

Notice: The School will remain closed on account of Summer Vacation from 1<sup>st</sup> June, 2023 to 1<sup>st</sup> July, 2023 and will re-open on 3<sup>rd</sup> July, 2023.

#### **HAPPY SUMMER VACATION**

#### **FUN ACTIVITIES FOR STUDENTS**

Crush the Newspaper and make a ball

Look at the mirror and Recite Rhymes of English and Hindi

Make a Fan of Paper

Make Shapes with the help of Sand e.g. Bowl, glass, Foot, Hand etc.

Listen to a moral story from your grandparents.

Visit any park with your parents & have fun filled moments ever there

S.NO.	NAME OF ACTIVITY	EXPLANATION ABOUT THE ACTIVITY
1.	STARGAZING	ONE OF THE BEST WAYS TO UNLOCK THE WORLD OF IMAGINATION AND LEARNING, STARGAZING IS A GREAT WAY TO SPEND SOME EARLY NIGHT HOURS WITH YOUR CHILDREN. TAKE YOUR CHILDREN TO THE TERRACE OR ANY OPEN SPACE AROUND YOUR HOME. POINT OUT THE DIFFERENT STARS AND THE MOON
2.	CAMPING	IT IS ALWAYS FUN TO DO STUFF THAT IS DIFFERENT FROM THE DAILY ROUTINE. THE MONOTONY OF SLEEPING IN THE SAME BED AND ROOM EVERY NIGHT CAN BE BROKEN WITH CAMPING OUT AT NIGHT.
3.	LOOK FOR SHAPES IN THE CLOUDS	PUT A BLANKET IN THE GRASS AND STARE UP AT THE SKY. TAKE TURNS TALKING ABOUT WHAT DO YOU SEE IN THE CLOUDS.
4.	GO FOR BIRD WATCHING	THIS IS A GOOD WAY TO LEARN ABOUT VARIOUS LOCAL BIRDS FOR KIDS.



#### **ENGLISH (WORKSHEET - 1)**

Can you match the alphabets

with related Objects



**A** 



**B** 



C



**D** 



**E** 



SOE Store

#### WORKSHEET - 2 (MATCH EACH **ALPHABET WITH THE PICTRUE THAT BEGINS WITH THAT ALPHABET)**

1 A 9

0 1

2 B 0

o **3** 2

3 **c** o



4 D O



5 **E** 0











D

4 <u>E</u>

**B** 







# MATHS

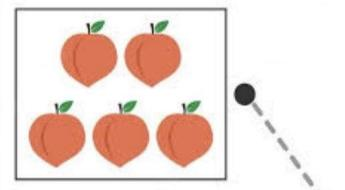


#### **WORKSHEET-1**


#### Match The Same Number/Amount

Name:..... Date:


Date:..../..../



2



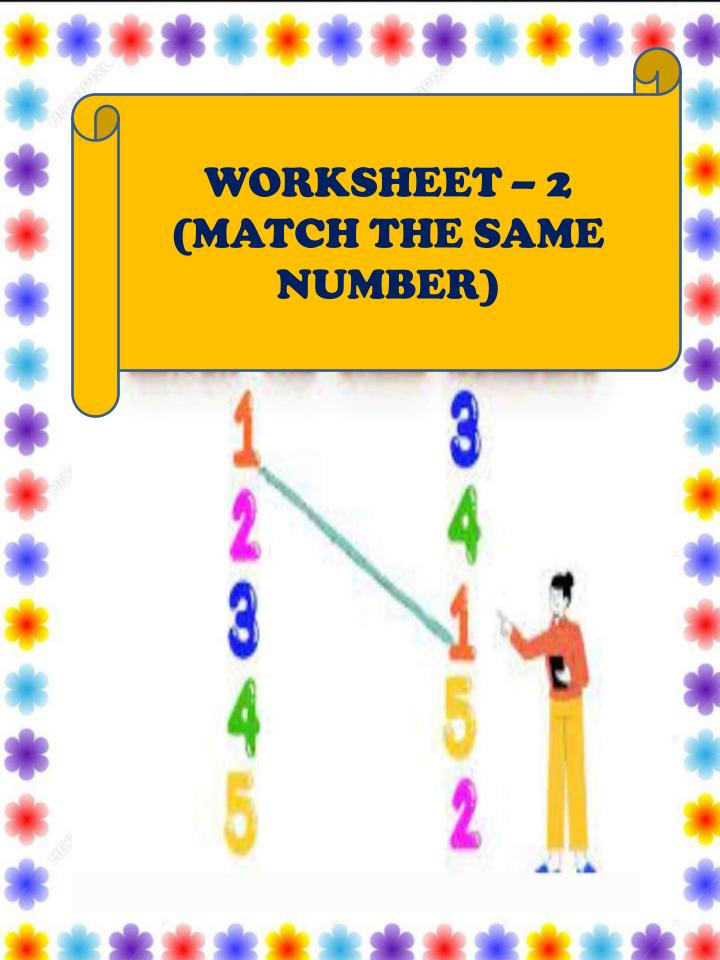
**5** 



•

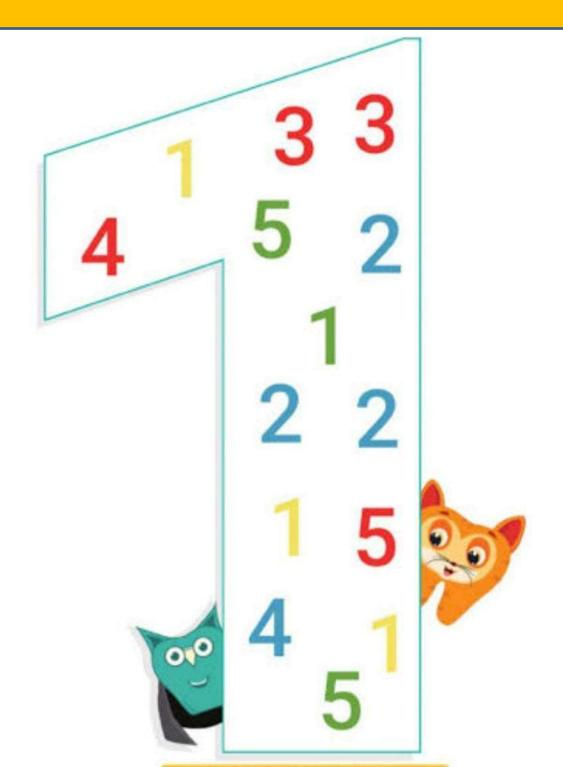


• 3



WORKSHEET - 3 (RECOGNIZE THE NUMBERS)

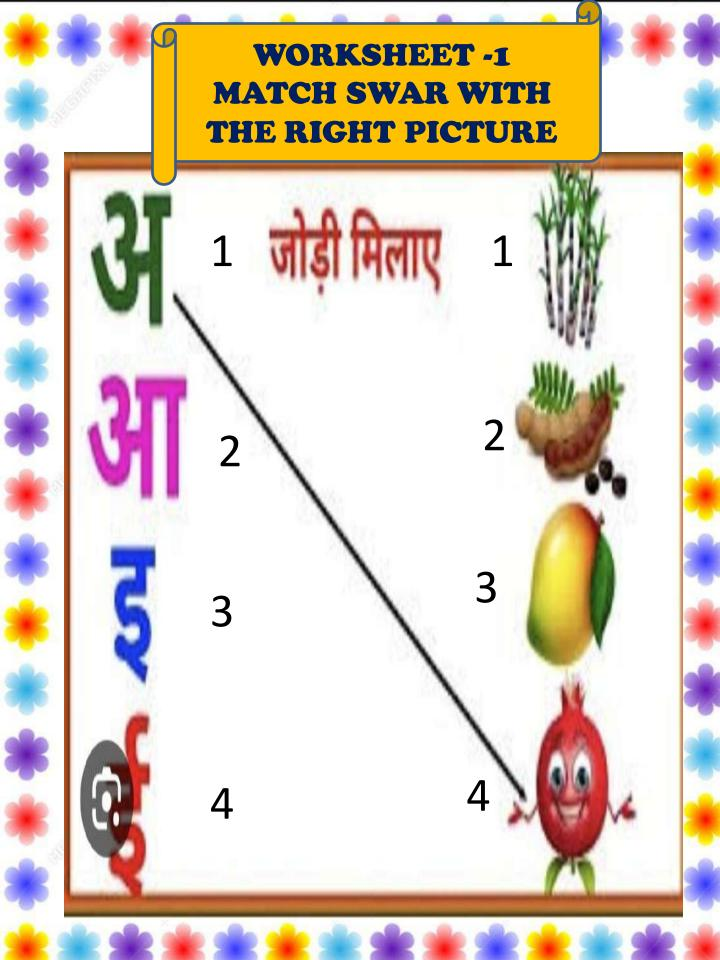
### WORKSHEET - 3 (CIRCLE THE EVERY NUMBER 1)



# MATCH THE SAME NUMBERS 3

# HINDI





#### **WORKSHEET -2**

सही वर्ण को चित्र से मिलाओ



1 इ



2 उ



3 अ



4 आ

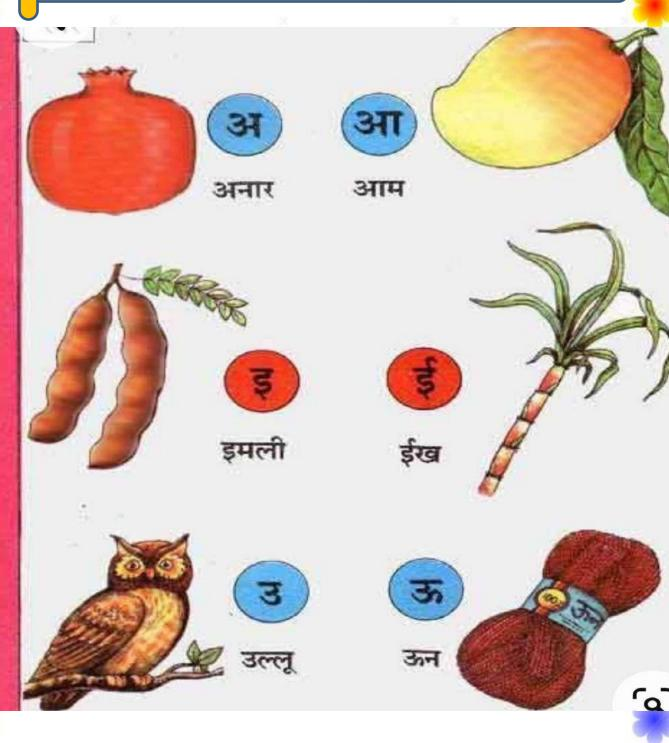


5 ई



6 ऊ





## WORKSHEET - 4 RECOGNITION OF SWAR



