

DEAR PARENTS

We know summer holidays are the time of the year when you get an Opportunity to spend time with your child. We have attempted to design meaningful creative activities to occupy the kids in their free time to keep the little ones Indoor in the sweltering heat and to utilize their time in creative activities. We wish you have an enjoyable summer vacation with your kids. Here are few tips which will engage your kids in holidays:

1.SUGGESTEDBOOKS Books are a man's best friend. Buy different picture Books and colouring books. Let the child do picture reading and colour the sheets in colouring book

- 2. KNOW YOUR HOME: Play different games with your kids to encourage them to express freely and make them more responsible. Collect things that belong to different rooms in the house and ask your child to name the object sand the room which they Belong to Help them to place the things back at the right place.
- 3. NATURE WALK: Take your child for regular morning walk to Breathe in fresh air.. Make him aware of the benefits of morning walk And tell him / her about different types of plants, flowers and birds so as to generate love for nature.
- 4. SUGGESTED TV CHANNELS& MOVIES: DISNEY JUNIOR DISCOVERY KIDS, THE JUNGLE BOOK, GOOD DINOSAUR
- 5. ENGLISH TALK TIME

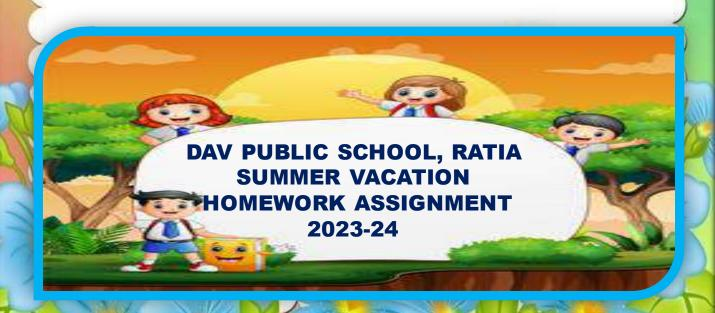
How are you? I am fine , Thank you.
I am thirsty , Please give me water.
I am hungry , Please give me food / fruit.
I have finished my work / food.

Please open / close my bottle / Tiffin / bag. Please switch on / off the light / fan.





6. TAKE A PRINT OUT OF THE ASSIGNMENTS AND SEE TO IT THAT YOUR CHILD COMPLETES THEM UNDER YOUR SUPERVISION..



CLASS: FIRST

- **ENGLISH: WRITE EACH TOPIC TWICE:-**
 - 1. Name of Animals
 - 2. Mode of transport
- English Reader :1.Learn and write 10 words of each sound ee, II, oo, sh, ch
 - 2. Read lesson Number 1 to 7
- HINDI 1. आ,इ,ई,उ की मात्रा के 10 शब्द लिखों
 - 2 Learn and Write Twice अंगों के नाम, फलों के नाम
 - 3. Read Lesson No. 3 to 6
- MATHS: Write Each topic twice:-
 - 1) Counting 101-250
 - 2) Put the signs (<,>,=) 1-50
 - 3) What Comes Before, after, Between
 - 1 to 50
 - 4) Number Names 1-50
 - 5) Table of 2,3 4,5

धर्म शिक्षा:अच्छी आदतों के पांच चित्र कॉपी पर लगाएं

Project work. Take 10 Inches Coloured Paper and hard board and prepare the following flash cards on given topics beautifully:

Roll No.1 to 5: आ की मात्रा, Roll No. 6 to 10: ,इ की मात्रा Roll No. 16 to 20:,उ की मात्रा

Roll No.21 to 25: 'ee' Sound, Roll No.21 to 25: 'll' Sound

Roll No.26 to 30: 'oo' sound. Roll No.31 to 35: 'sh'Sound

Roll No.36 to 39: 'ch'Sound

<u>E.V.S.:-</u> Draw a sketch of a boy or girl on scrap book and label the body parts.

Paste different food items like fruits, vegetables ,gram in your scrapbook.

Note. The whole work should be done in a new combined notebook

Notice: The School will remain closed on account of Summer Vacation from 1st June, 2023 to 1st July, 2023 and will re-open on 3rd July, 2023.

Happy Summer Vacation

FUN ACTIVITIES FOR STUDENTS

MAKE A PAPER HUT

LOOK AT THE MIRROR AND READ THE LESSON OF ENGLISH AND HINDI

Collect pictures of "ee'
SOUND WORDS and
paste them in Vacation
work notebook and
label them.

MAKE SHAPES OF SAND WITH THE HELP OF BOWL, GLASS, FOOT, HAND ETC.


STORY FROM YOUR GRANDPARENTS.

VISIT ANY PARK WITH YOUR PARENTS & HAVE FUN FILLED MOMENTS EVER THERE

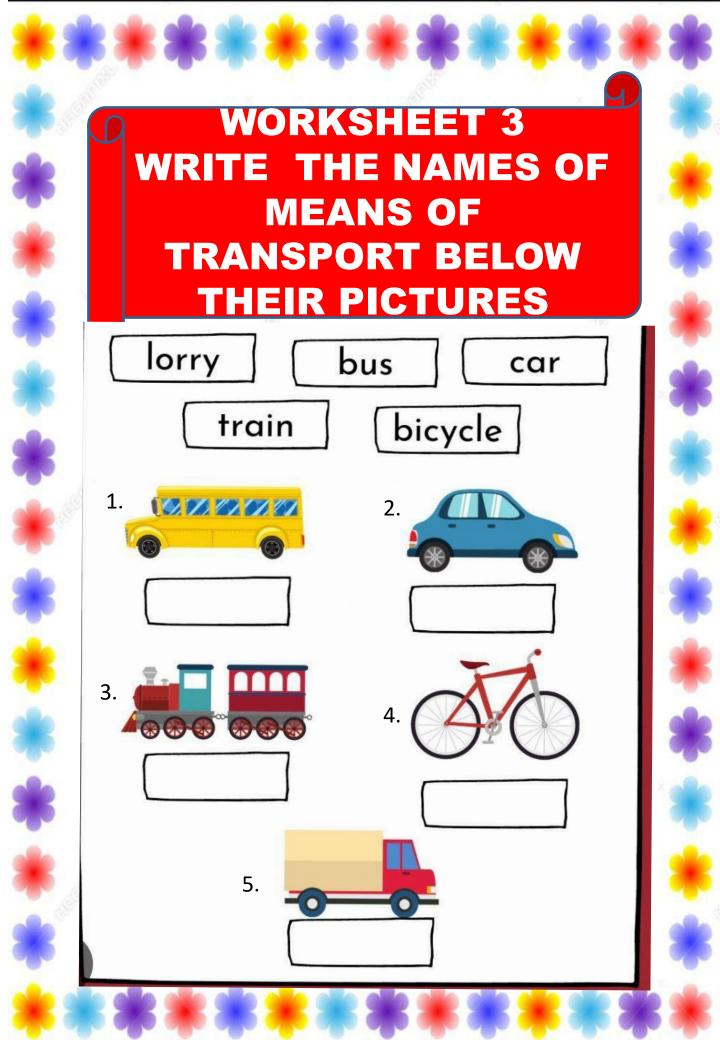
| S.NO. | NAME OF ACTIVITY | EXPLANATION ABOUT THE ACTIVITY | | | | | |
|-------|-------------------------------------|--|--|--|--|--|--|
| 1. | STARGAZING | ONE OF THE BEST WAYS TO UNLOCK THE WORLD OF IMAGINATION AND LEARNING, STARGAZING IS A GREAT WAY TO SPEND SOME EARLY NIGHT HOURS WITH YOUR CHILDREN. TAKE YOUR CHILDREN TO THE TERRACE OR ANY OPEN SPACE AROUND YOUR HOME. POINT OUT THE DIFFERENT STARS AND THE MOON | | | | | |
| 2. | CAMPING | IT IS ALWAYS FUN TO DO STUFF THAT IS DIFFERENT FROM THE DAILY ROUTINE. THE MONOTONY OF SLEEPING IN THE SAME BED AND ROOM EVERY NIGHT CAN BE BROKEN WITH CAMPING OUT AT NIGHT. | | | | | |
| 3. | LOOK FOR SHAPES IN THE CLOUDS | PUT A BLANKET IN THE GRASS AND STARE UP AT THE SKY. TAKE TURNS TALKING ABOUT WHAT DO YOU SEE IN THE CLOUDS. | | | | | |
| 4. | GO FOR BIRD WATCHING | THIS IS A GOOD WAY TO LEARN ABOUT VARIOUS LOCAL BIRDS FOR KIDS. | | | | | |

ENGLISH










WORKSHEET - 4 WRITE "ee" or "oo"












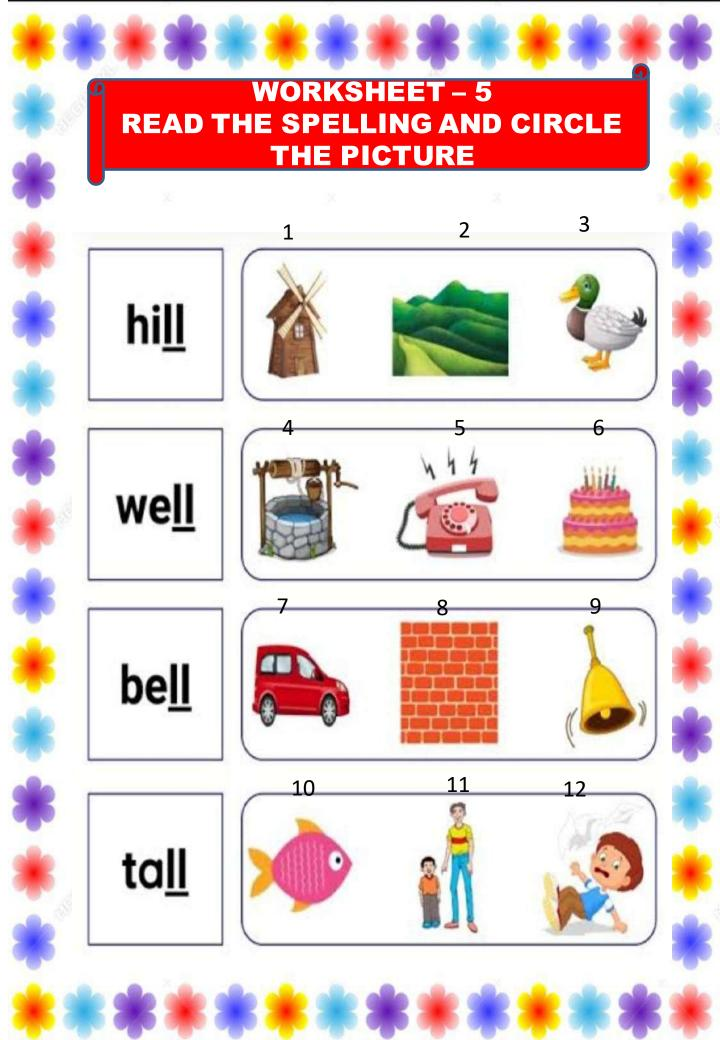














WORKSHEET – 1 वर्ग पहेली
























- 1)
- 2)
- 3)
- 4)
- 5)
- 6)
- 7) **(**8) **(**8)

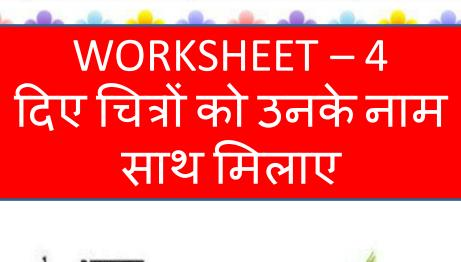
- 1) अमरुद
- 2) आम
- 3) सेब
- 4) केला
- 5) पपीता
- 6) अंगूर
- 7) तरबूज़
- 8) संतरा

WORKSHEET – 3 चित्र पहचान कर शब्द ढूंढ कर लिखें

| टिकट | गिलास | छिलका | नारियल | सितार | |
|-------|-------|-------|--------|-------|--|
| पहिया | तकिया | डलिया | किताब | हिरण | |







- ¹ अख़बार
- ² छिलका
- ³ पहिया
- 4 महल
- ⁵ गाजर
- ⁶ हलवा
- ⁷ उपहार
- ⁸ आम





















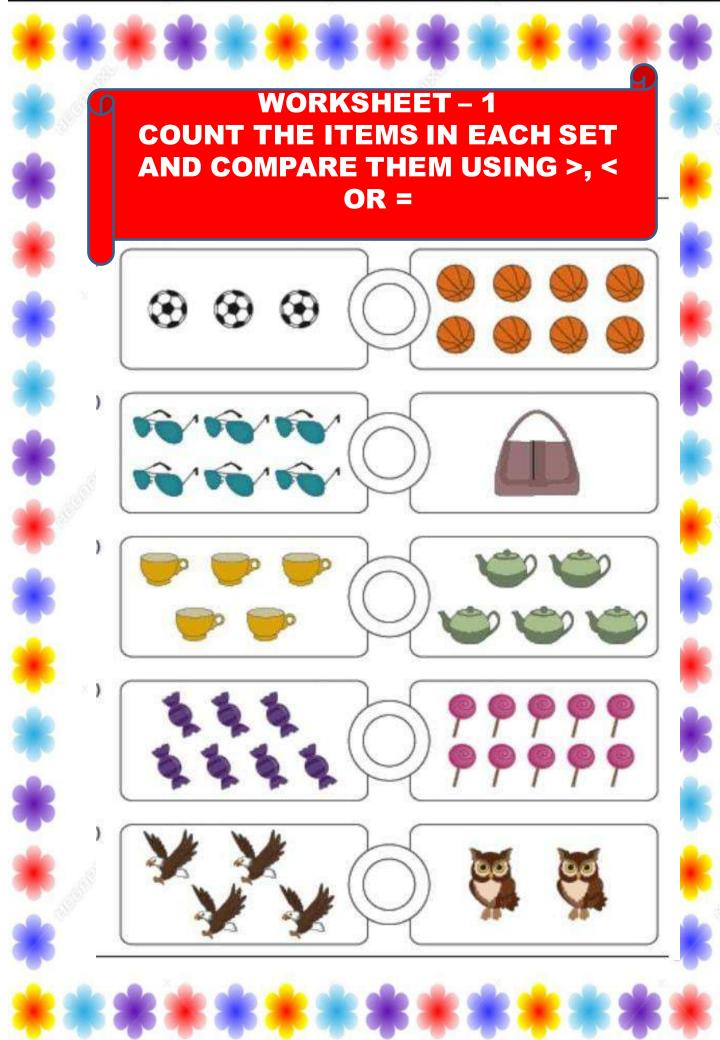









| सुराही | चुहिया | कुरता | गुड़िया | गुलाब | |
|----------|---------|--------|---------|-------|--|
| धनुष | झुनझुना | फुहारा | झुमका | मुरली | |
| 1 | 7 | | | 5 | |
| <i>y</i> | | | | Alla | |
| | | | | | |
| - | 4 | | * | * | |
| .3 | | | | | |



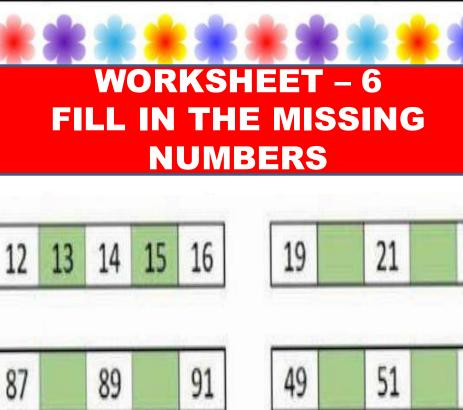


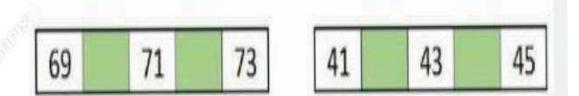












WORKSHEET – 1 FOLLOW THE NUMBERS AND DRAW A CAT.....

